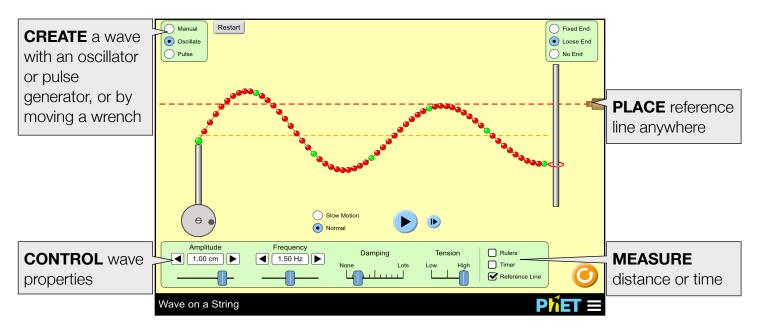
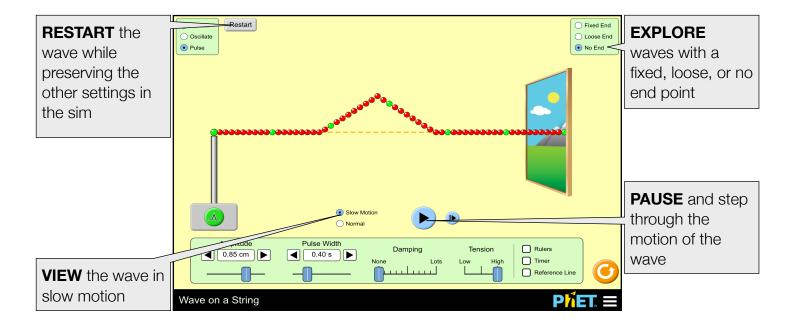


Wave on a String

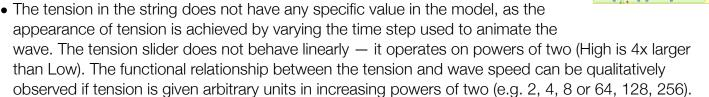
The *Wave on a String* simulation allows students to create their own waves and explore wave concepts such as amplitude, frequency, damping, tension, speed, reflection, and interference.





Model Simplifications

- The waves are modeled as a rope on the ground being oscillated from side to side in the absence of gravitational effects and external friction.
- The rope is modeled as a string of particles, and can appear dissociated under extreme conditions, as the processing increments are not infinitesimally small.



Insights into Student Use

- Some students struggle with damping, which is like internal resistance. Some students may want to understand more and could use Masses and Springs ("Damping" is called "Friction" in this sim) or Resonance sim (the Teacher Tips give a mathematical definition).
- This sim may be helpful for students as an introduction to more difficult concepts like sound, earthquakes, or light.

Suggestions for Use

Sample Challenge Prompts

- Predict the pattern of a reflected wave from a fixed or loose end.
- Develop a method to determine the speed of the wave.
- Design an experiment to find the relationship between a the wave speed, wavelength, and frequency.
- Measure the the wave speed and at different levels of tension to determine the relationship between speed and tension.
- Predict how two waves will interfere.
- What effect does damping have on a wave?

See all published activities for Wave on a String here. For more tips on using PhET sims with your students, see Tips for Using PhET.

