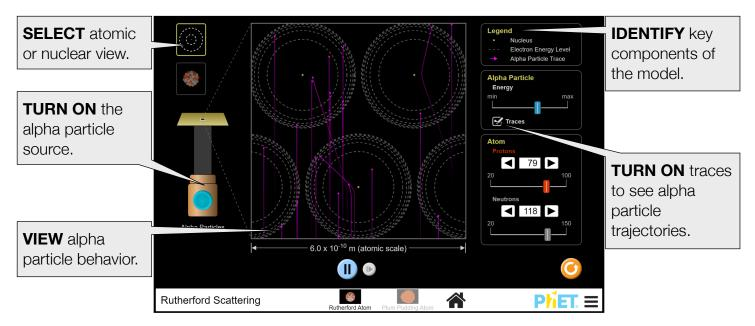


Rutherford Atom Screen

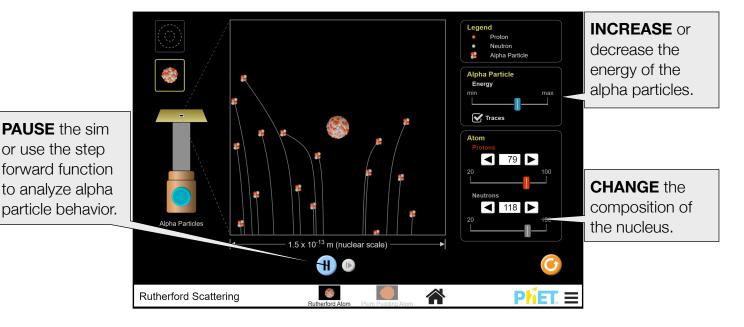
Atom view

Observe the behavior of alpha particles as they travel through a thin layer of atoms.



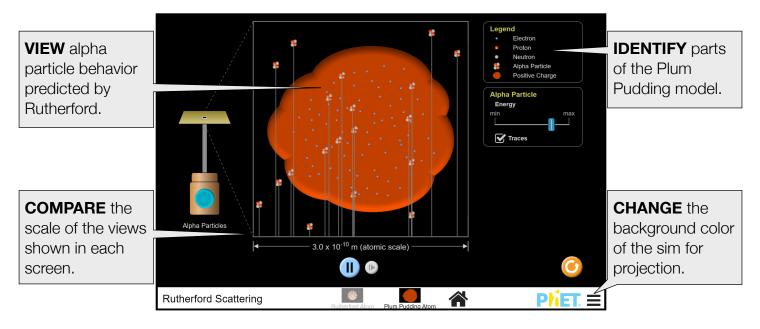
Nucleus view

Explore what causes an alpha particle to be deflected when it approaches the nucleus of an atom.



Plum Pudding Screen

Explore the expected behavior of alpha particles based on the Plum Pudding model of an atom, which suggested that an atom was composed of substance with a diffuse positive charge embedded with negatively charged electrons.



Model Simplifications

- The default number of protons and neutrons is set to match the most common isotope of gold.
- On the Rutherford Atom screen, the nucleus view shows only a small fraction of the area of the atom. The number of alpha particle deflections is greater than what is observed experimentally.
- The atom view on the Rutherford Atom screen is designed to help students see that most alpha particles pass through the thin layer of atoms without being deflected. However, the number of alpha particles that deflect in the simulation is greater than what is observed experimentally.
- On the Plum Pudding screen, the diffuse positive charge is shown as an amorphous red blob. The red color was used to indicate the positive charge. Electrons are distributed evenly throughout the atom, causing most parts of the atom to have no charge. Therefore, no alpha particle deflection is observed. For computational simplicity, we chose not to show deflections due to the small inhomogeneity of charge distribution.
- Alpha particles are modeled as two protons and two neutrons on both the Rutherford Atom and Plum Pudding screens for consistency, despite the fact that protons and neutrons are not part of the Plum Pudding model of the atom.

Suggestions for Use

Sample Challenge Prompts

- Identify factors that change the deflection of alpha particles. Explain why these factors impact alpha particle deflection.
- Describe the behavior of alpha particles in the Plum Pudding atom screen. Why would you expect to see alpha particles behave this way?

- Describe two important outcomes of Rutherford's experiment and explain how this data was used to develop a new atomic model.
- Calculate the ratio of deflection angles for alpha particles that approach at different angles and check that it matches the Rutherford scattering formula.

See all published activities for Rutherford Scattering here.

For more tips on using PhET sims with your students, see Tips for Using PhET.